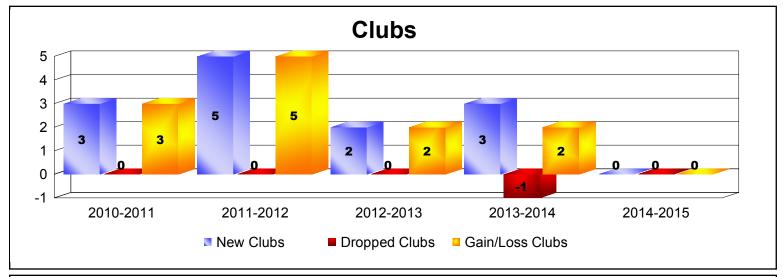
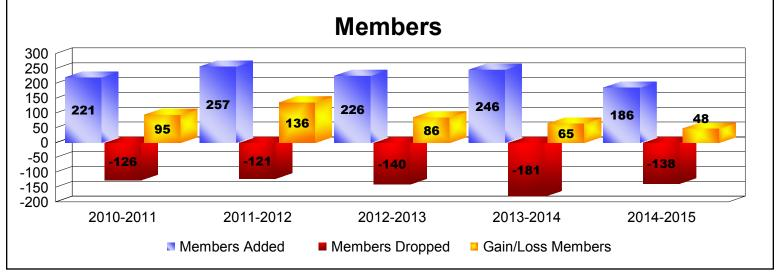
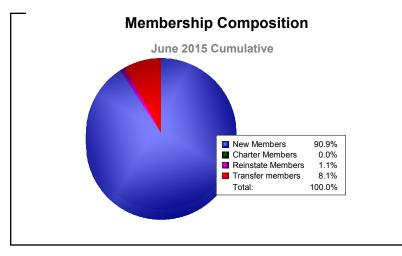
District 111MS

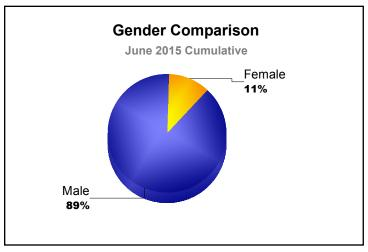
As of June 2015 Cumulative

Year	New Clubs	Dropped Clubs	Gain/ Loss Clubs	New Members	Charter Members	Reinstate Members	Transfer Members	Total Member Added	Total Members Dropped	Gain/ Loss Members
2010-2011	3	0	3	138	75	0	8	221	-126	95
2011-2012	5	0	5	120	125	2	10	257	-121	136
2012-2013	2	0	2	168	47	2	9	226	-140	86
2013-2014	3	-1	2	142	82	3	19	246	-181	65
2014-2015	0	0	0	169	0	2	15	186	-138	48
Average	3	0	2	147	66	2	12	227	-141	86









MBR0065 Page 1 of 1 7/23/2015 9:09:00AM